

## SMART Digest and SMART Digest ImmunoAffinity (IA) Kit Technical Guide

Smarter protein preparation



## SMART Digest and SMART Digest ImmunoAffinity (IA) Kits

### Smarter protein preparation

The Thermo Scientific<sup>™</sup> SMART Digest<sup>™</sup> and the SMART Digest ImmunoAffinity (IA) Kits are designed for biomarker and bio-therapeutic characterization and quantitation. The kits deliver sample preparation of proteins that is:

- Fast
- Simple
- Highly reproducible
- Sensitive
- Compatible with automation

# Challenges for biopharmaceutical laboratories

Modern biopharmaceutical laboratories are tasked with providing high quality quantitative and qualitative analytical results, often in high-throughput, regulated environments. This is exacerbated by the increase in efficacy of biotherapeutics and the often low levels of biomarkers in complex biological matrices.

One of the key areas which affects these requirements is sample preparation. Current technologies employed are subject to high levels of irreproducibility, poor sensitivity, and protracted methodologies that are not amenable to automation and often require 24 hours to deliver results.

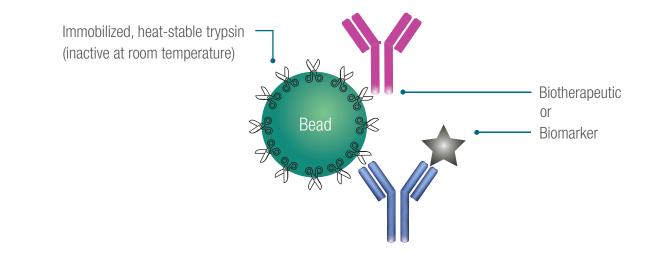


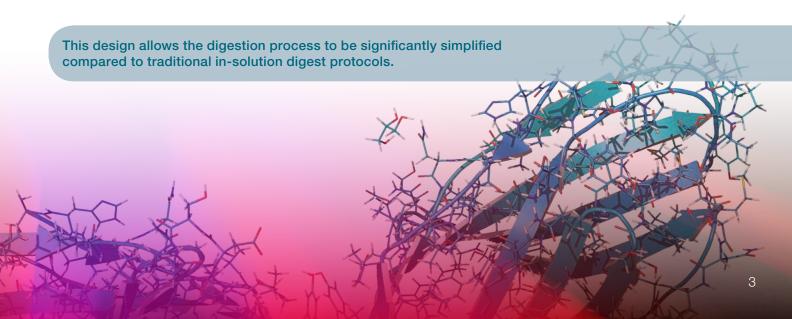


# Addressing sample preparation challenges for biopharma

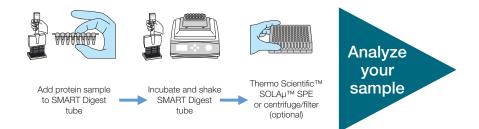
### The SMART Digest Kit

The kits deliver fast, simple and highly reproducible digestion of proteins for characterization and quantitation applications, achieved due to the **heat-stable immobilized trypsin design**.

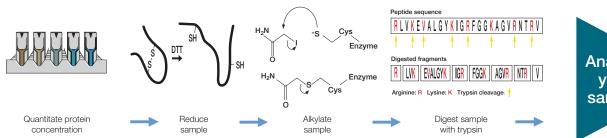




### SMART Digest Kit Simple and easy to use workflow



### Standard In-Solution Digest Complex and laborious workflow





# Questions

#### Q: Why is the temperature set to 70 °C?

This has been shown to be the optimum temperature for enzyme activity and the unfolding of proteins. Higher or lower temperatures may reduce the efficiency of the digestion.

## **Q:** What concentration of protein can I add to each SMART Digest tube?

You can add 200 pg to 3.5 mg of total protein to each SMART Digest tube (protein/sample dependent).

#### Q: Do I have to reduce and alkylate my protein?

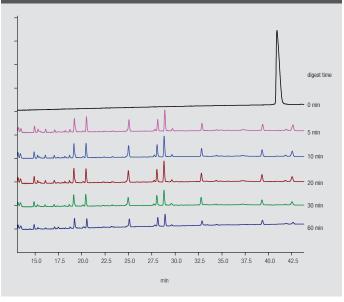
The SMART Digest kits are thermally stable. When operated at high temperatures denaturation and digestion occur simultaneously. Therefore, for many quantitative workflows, there is no need to perform the additional steps of denaturation, reduction and alkylation. However, during this process many disulfide bonds will remain intact. As a result, for characterization workflows where maximum sequence coverage is required, it is recommended that you perform reduction and alkylation after digestion.

### SMART Digest Kit Fast digestion of proteins

Using the SMART Digest kit simplifies the process and reduces the time needed for sample preparation. This not only speeds up your workflows, but also significantly reduces method development time. In the example below it can be seen that for carbonic anhydrase full digestion is achieved in 5 minutes.

#### Carbonic Anhydrase, 29 KDa

Time course experiment for digestion optimization



Typical Digestion Times			
Protein	Digest Time (min)		
Insulin	4		
BSA	< 5		
Carbonic anhydrase	< 5		
Lysozyme	< 5		
Аро-В	30		
lgG	45		
lgG in 50 μL plasma*	75		
Ribonuclease A	150		
Thyroglobulin	240		
C-reactive protein	240		
200 μL protein solution (100 μg/mL) at 70 °C *lgG in plasma (17.5 mg/mL total protein) at 70 °C			

## **Q:** My protein is very difficult to unfold so I need to use urea. What concentration of urea can I use?

The SMART Digest kit uses heat to unfold the protein. If urea is required then it is recommended to dilute the sample to 0.5 M or less of urea prior to transferring to the SMART Digest tube.

#### Q: What if I have less than 50 µL of sample?

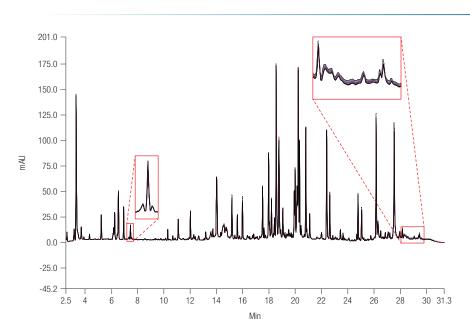
If your sample is less than 50  $\mu$ L adjust to 50  $\mu$ L with ultrapure water.

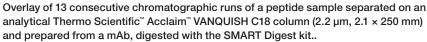
## **Q:** Does digestion using the SMART Digest kit at high temperatures result in an increase in post-translational modifications?

In comparison to in-solution digests a comparable number of PTMs have been observed when screening for deamidation, amidation, methylation and oxidation. No modifications to existing PTMs, such as phosphorylated sites, have been observed.

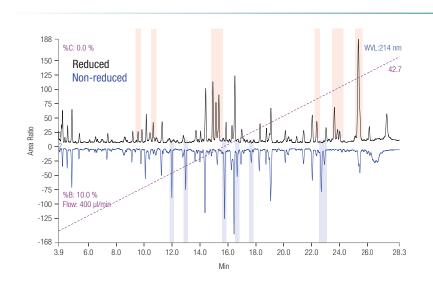
### SMART Digest Kit High quality analytical results

The SMART Digest kit provides significant improvements in reproducibility over existing protocols, which results in fewer sample failures, higher throughput and the ability to more easily interrogate data. The following chromatogram shows 13 overlaid traces of mouse mAb peptides, digested with the SMART Digest kit. Excellent reproducibility of <0.082 %RSD is achieved when using the Thermo Scientific<sup>™</sup> Vanquish<sup>™</sup> UHPLC system, as indicated in the table below.





Retention Time Repeatability			
peak #	RT (min)	RSD (%)	
3	3.315	0.082	
9	5.231	0.065	
14	6.532	0.017	
15	6.937	0.023	
19	10.290	0.021	
23	12.013	0.012	
31	14.011	0.013	
39	15.177	0.012	
42	15.589	0.010	
51	17.511	0.007	
55	17.969	0.011	
61	18.546	0.010	
83	20.798	0.010	
85	21.095	0.012	
87	22.386	0.009	
96	24.774	0.012	
103	26.155	0.009	
106	26.155	0.009	
109	27.529	0.010	



### Monitoring of conditional differences

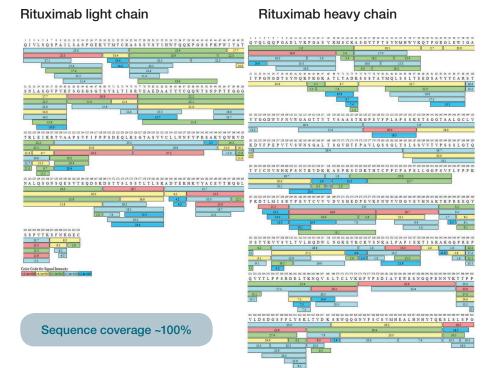
Reproducible peptide maps and excellent retention time repeatability enable confidence in direct comparisons.

#### Characterization

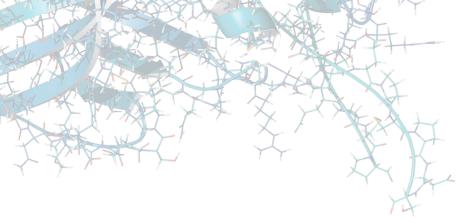
The SMART Digest kit, in combination with the High Resolution Accurate Mass (HRAM) capabilities of the Thermo Scientific<sup>™</sup> Q Exactive<sup>™</sup> mass spectrometers, and high resolution chromatographic separation with the Vanquish UHPLC family provides us with high quality data sets that can be more effectively interrogated with Thermo Scientific<sup>™</sup> BioPharma Finder<sup>™</sup> Software.

The BioPharma Finder software allows us to map our protein, in the case for Rituximab ~100% sequence coverage is achieved, as well as quantitation of modifications on both the light and heavy chains.

This is of particular importance in understanding how the molecule will interact within a biological system.

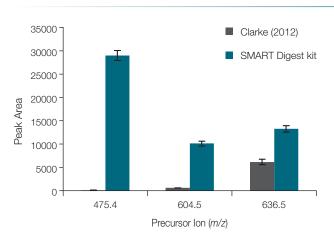


Protein	Modification	Recovery	Abundance
Rituximab_LC	Q1+NH <sub>3</sub> loss	Good	87.81%
Rituximab_LC	W90+Oxidation	Good	2.06%
Rituximab_HC	$\sim$ Q1+NH <sub>3</sub> loss	Good	100.00%
Rituximab_HC	W281+Oxidation	Good	4.98%
Rituximab_HC	N301+A1G0F	Fair	2.87%
Rituximab_HC	N301+A1G1F	Fair	1.22%
Rituximab_HC	N301+A2G0	Fair	1.30%
Rituximab_HC	N301+A2G0F	Fair	37.69%
Rituximab_HC	N301+A2G1F	Fair	44.86%
Rituximab_HC	N301+A2G2F	Fair	10.77%
Rituximab_HC	N301+M5	Fair	1.07%
Rituximab_HC	N365+Deamidation	Good	2.72%
Rituximab_HC	W385+Oxidation	Good	5.37%
Rituximab_HC	G450+Lys	Good	3.2683%



#### Quantitation

The SMART Digest kit allows confident detection of biomarkers with high sensitivity within a wide dynamic range, as can be seen below with the example of

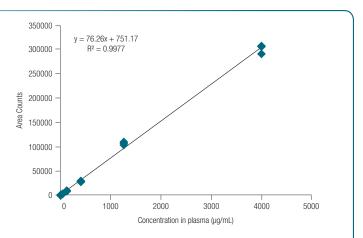


### Measurement of serum Thyroglobulin after tryptic digestion of serum samples.

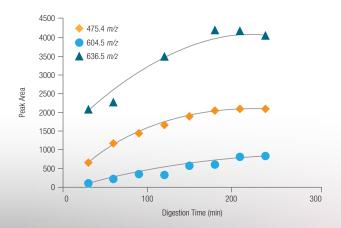
SMART Digest kit: 25% plasma, 3.5 h digestion

- In-solution digest: 20% plasma, R/A, 4 + 16 h digestion
- Clarke et al. (2012), J. Investigative Medicine, 60(8)

Thyroglobulin. Greater sensitivity is achieved in 3.5 hours compared to an in-solution digest protocol taking 20 hours to complete.



Calibration curve for thyroglobulin signature peptide in murine plasma (4–4000  $\mu g/mL).$ 

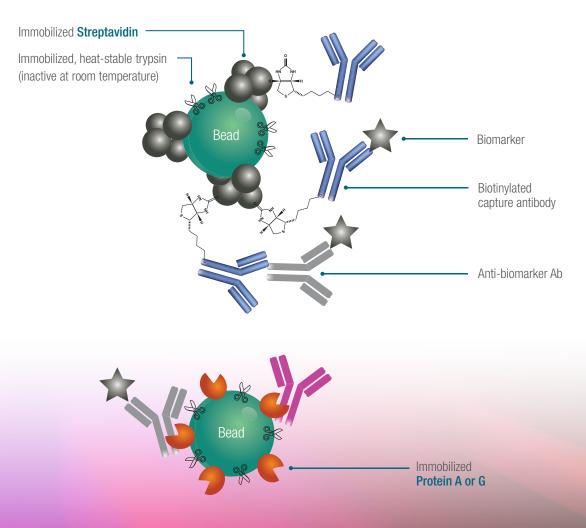


Digestion time curve 70 °C. Optimum digestion time of 3.5 hours for Thyroglobulin was determined by monitoring the peak area response for the three signature peptides.

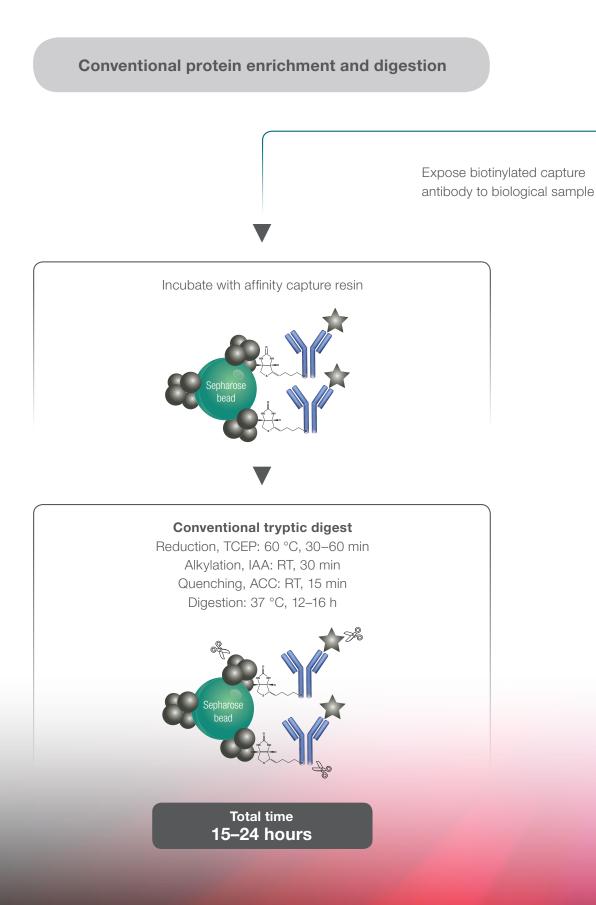
## The SMART Digest IA Kit

The SMART Digest IA kits have all the advantages previously outlined for fast, easy and reproducible protein digestion for quantitation and characterization applications with the added advantage of combining an immunocapture and the digestion process into a single well.

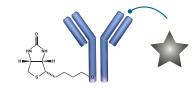
This has significant benefits for quantitation studies where immunoaffinity capture is typically employed to increase sensitivity by purifying low level proteins from complex biological matrices. This step is then followed by protein digestion. The SMART Digest IA kits achieve this due to their unique design where the immunoaffinity reagents (either streptavidin, protein A or protein G) and heat activated thermally stable trypsin are co-immobilized onto a single bead. Following the binding of a capture reagent to the bead, and enrichment of the target, the enzyme is activated at elevated temperatures for accelerated digestion under protein denaturing conditions. The resulting workflow is as easy as enrich, wash and digest. Magnetic and non-magnetic versions of the beads are available.

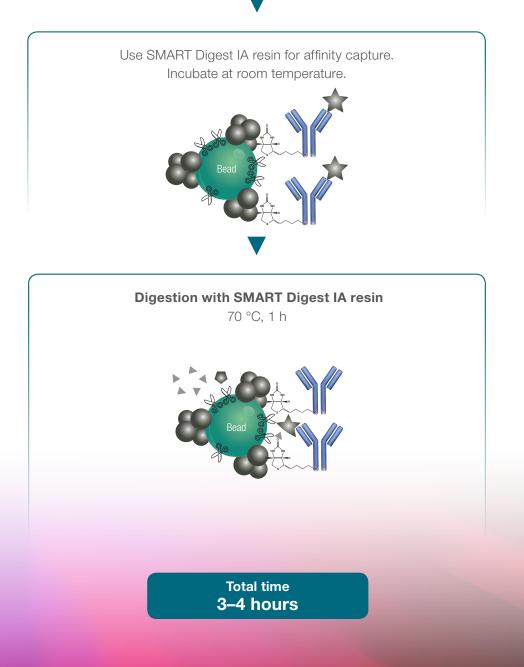


### How does the SMART Digest IA Kit work?



## Protein enrichment and digestion using the SMART Digest IA kit

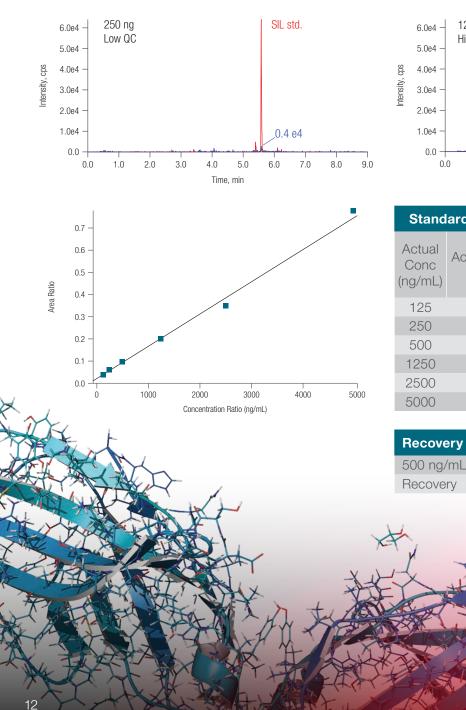




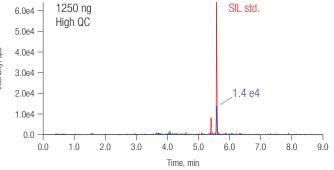
# Quantitation with the SMART Digest IA Kit compared to a conventional approach

The following is an example of using the SMART Digest IA Streptavidin kit for the quantitation of a biomarker (human interrferon  $\alpha$ 14) in human plasma, compared to a traditional immunocapture and digestion method.

The SMART Digest IA protocol used involved an immunocapture step, taking 2 hours, followed by a 1 hour, high-temperature digestion with immobilized trypsin. This is compared to immunocapture with a high capacity streptavidin gel followed by overnight tryptic digestion of the biomarker protein. A SIL peptide was spiked into the samples to act as an internal standard.



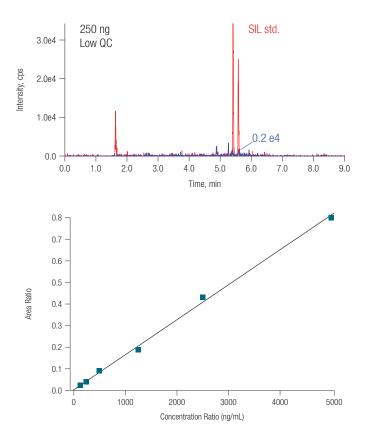
#### **SMART Digest IA Kit process**

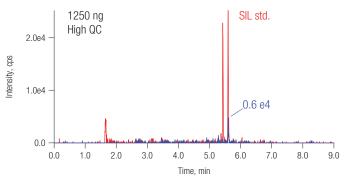


Standard Curve (n = 1)		Quality	Contro	ols (n = 4)	
Actual Conc (ng/mL)	Accuracy (%)	Calc Value (ng/mL)	Actual Conc (ng/mL)	CV (%)	Accuracy (%)
125	93	116.5			
250	107	266.3	250	11.5	90.2
500	106	531.1			
1250	100	1247	1250	7.4	99.1
2500	90	2251			
5000	104	2251			

## Recovery with SMART Digest IA kit500 ng/mL spike7330 (cps)Recovery64%

#### **Conventional streptavidin agarose process**





Standard Curve (n = 1)		Quality Controls (n = 4)			
Actual Conc (ng/mL)	Accuracy (%)	Calc Value (ng/mL)	Actual Conc (ng/mL)	CV (%)	Accuracy (%)
125	105	131			
250	90	225	250	14.5	111.2
500	109	544			
1250	92	1149	1250	4.1	104.8
2500	106	2654			
5000	99	4922			

Recovery with conventional approach		
500 ng/mL spike	2778 (cps)	
Recovery	35%	

**Note:** Data provided courtesy of PharmaCadence Analytical Services, Hatfield, PA, USA. Carmen Fernández-Metzler, Bonnie Baker, Robyn Buerger.

# A Step Change in Protein Affinity Capture and Digestion

SMART Digest and SMART Digest IA kits provide a significant change in protein sample preparation, by delivering workflows that are:

- Significantly faster
- Easier to use
- Highly reproducible
- Sensitive
- Compatible with automation

## Ordering Information

Part Number	Description
SMART Digest	Kits
03-150-404	SMART Digest Kit Trypsin and collection plate
03-375-364	SMART Digest Kit Trypsin, bulk resin option
03-252-203	SMART Digest Kit Trypsin, magnetic bulk resin option
03-150-405	SMART Digest Kit Trypsin, filter/collection plate
03-252-204	SMART Digest Kit Trypsin, bulk resin option with filter/collection plate
13-622-452	SMART Digest Kit Trypsin, magnetic bulk resin option with filter/collection plate
03-150-406	SMART Digest Kit Trypsin, SOLAµ/collection plate
03-252-205	SMART Digest Kit Trypsin, bulk resin option with SOLAµ/collection plate
03-252-206	SMART Digest Kit Trypsin, magnetic bulk resin option with SOLAµ/collection plate
03-251-711	SMART Digest Kit Soluble Trypsin and collection plate
03-251-707	SMART Digest Kit Chymotrypsin and collection plate
03-252-207	SMART Digest Kit Chymotrypsin, bulk resin option
03-252-208	SMART Digest Kit Chymotrypsin, magnetic bulk resin option
03-251-708	SMART Digest Kit Chymotrypsin, filter/collection plate
03-252-209	SMART Digest Kit Chymotrypsin, bulk resin option with filter/collection plate
13-622-453	SMART Digest Kit Chymotrypsin, magnetic bulk resin option with filter/collection plate
03-251-709	SMART Digest Kit Chymotrypsin, SOLAµ/collection plate
03-252-210	SMART Digest Kit Chymotrypsin, bulk resin option with SOLAµ/collection plate
03-252-211	SMART Digest Kit Chymotrypsin, magnetic bulk resin option with SOLAµ/collection plate
03-252-212	SMART Digest Kit Proteinase K and collection plate
03-252-213	SMART Digest Kit Proteinase K, bulk resin option
13-622-454	SMART Digest Kit Proteinase K, magnetic bulk resin option
03-252-214	SMART Digest Kit Proteinase K, filter/collection plate
03-252-215	SMART Digest Kit Proteinase K, bulk resin option with filter/collection plate
13-622-455	SMART Digest Kit Proteinase K, magnetic bulk resin option with filter/collection plate
03-252-216	SMART Digest Kit Proteinase K, SOLAµ/collection plate
03-252-217	SMART Digest Kit Proteinase K, bulk resin option with SOLAµ/collection plate
03-252-218	SMART Digest Kit Proteinase K, magnetic bulk resin option with SOLAµ/collection plate

Part Number	Description		
SMART Digest I	SMART Digest IA Kits		
13-622-456	SMART Digest IA Kit, Streptavidin (Av) non-magnetic		
13-622-457	SMART Digest IA Kit, Av non-magnetic with SOLA $\!\mu$ SPE and collection plate		
13-622-458	SMART Digest IA Kit, Av magnetic with SOLA $\mu$ SPE and collection plate		
13-622-459	SMART Digest IA Kit, Av magnetic		
13-622-460	SMART Digest IA Kit, Protein A non-magnetic		
13-622-461	SMART Digest IA Kit, Protein A non-magnetic with SOLAµ SPE and collection plate		
13-622-462	SMART Digest IA Kit, Protein A magnetic with SOLAµ SPE and collection plate		
13-622-463	SMART Digest IA Kit, Protein A magnetic		
13-622-464	SMART Digest IA Kit, Protein G non-magnetic		
13-622-465	SMART Digest IA Kit, Protein G non-magnetic with SOLA $\mu$ SPE and collection plate		
13-622-466	SMART Digest IA Kit, Protein G magnetic with SOLAµ SPE and collection plate		
03-251-710	SMART Digest IA Kit, Protein G magnetic		

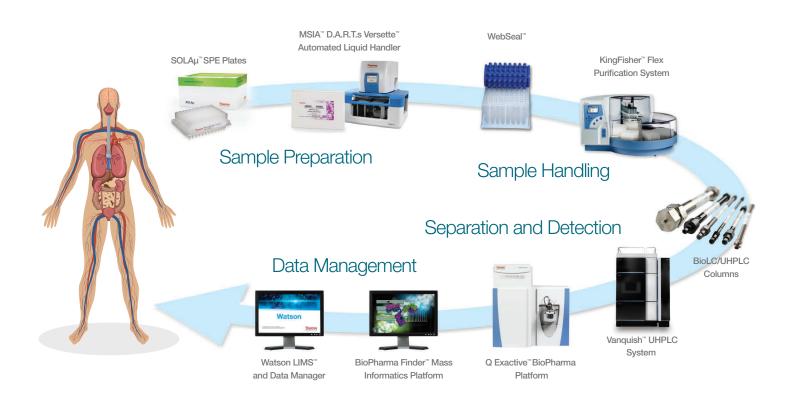
## **Complementary Products**

Part Number	Description
03-251-249	Thermo Scientific <sup>™</sup> 96 well Vacuum Manifold
03-151-630	Vacuum Pump (NA)
60104-241	Vacuum Pump (EU)
60209-001	SOLAµ HRP SPE Plate
60109-102-F	SMART Digest Filter Plate
14-387-700	KingFisher Duo Prime Purification System
14-377-556	KingFisher Flex Purification System

## thermo scientific

## Characterize the full diversity of biomolecules

Thermo Scientific<sup>™</sup> solutions for biomolecule separations



Find out more at fishersci.com/thermochrom and fishersci.ca/thermochrom

Contact us today:

In the United States Order online: fishersci.com Fax an order: 1-800-926-1166 Call customer service: 1-800-766-7000

#### In Canada

Order online: fishersci.ca Fax an order: 1-800-463-2996 Call customer service: 1-800-234-7437



For Research Use Only. Not for use in diagnostic procedures. © 2016 Thermo Fisher Scientific Inc. All rights reserved. All trademarks are the property of Thermo Fisher Scientific and its subsidiaries unless otherwise specified. TG21544-EN 0816S BN20203672