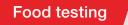
thermo scientific



Thermo Scientific Listeria Precis Methods

More accurate Listeria testing





Find it at fishersci.com

Reinventing the standard for culturebased *Listeria* testing

Reliable detection of *Listeria* in foods, ingredients and in samples taken from the production environment using culture media-based methods can be challenging and time-consuming. Traditional and reference culture-based methods take a dualenrichment and dual-plating approach to try to ensure recovery of all strains, including those that are more sensitive to certain selective agents or that don't give typical biochemical reactions, as well as those competing to grow in high levels of background flora.

The introduction of chromogenic agars in recent years has made it possible to simplify the workflow to a single enrichment followed by a single plating step, but this has generally been at the expense of the test sensitivity and specificity. Laboratories running these methods may be conducting more confirmatory tests than is necessary and potentially putting their brand and consumers at risk.



Listeria testing challenges

The performance of chromogenic agar media can be greatly impacted by multiple factors including the quality of components such as the chromogens, target substrates and selective agents, but the biggest factor is the health and concentration of the target bacteria in comparison to other organisms present in the enrichment used to inoculate the chromogenic agar plates.

Many proprietary culture-based *Listeria* methods take established enrichment media and try to overcome the issue of reduced sensitivity and specificity through mitigating steps such as:

- Increasing the volume of plate inoculant from 10 µL to 100 µL. This creates an increased risk for cross-contamination between samples as it necessitates the use of a pipettor to take the aliquot from the enrichment bag onto the plate.
- Increasing the incubation temperature for the enrichment step to increase specificity requiring labs to remember non-standard steps and maintain multiple incubators.

Introducing Thermo Scientific Listeria Precis Methods

Each component of the Thermo Scientific[™] Listeria Precis[™] Methods has been expertly designed to overcome sensitivity and specificity issues without the need to carry out non-standard handling steps.

Listeria Precis Detection Method

Single workflow for simultaneous detection of:

- Listeria species
- Listeria monocytogenes



Enrich sample for 20-26 hours in Thermo Scientific[™] Oxoid[™] 24 Listeria Enrichment Broth (24 LEB)



Inoculate Thermo Scientific[™] Oxoid[™] Brilliance[™] Listeria Agar (ISO) plate with 10 μL loop and incubate for 22-26


nins					
F	RapidChei RosidChei	k* L. mono k+ L. mono			
	RapidChel	k* L. mono	1		
1.1	_				
	RapidChe	k* Listeria	 1	-	
-	- RapidChe	k" Listeria	1		

Confirm typical colonies: Blue = *Listeria* spp. Blue + halo = *L. mono* with Thermo Scientific[™] PrecisCheck[™] Kit strips

Listeria Precis Enumeration Method

Single workflow for simultaneous enumeration of:

- Listeria species
- Listeria monocytogenes



Dilute in Oxoid 24 LEB or BPW (ISO). Surface or pour inoculation of Oxoid Brilliance Listeria Agar (ISO)



Can Listeria Precis Methods really be quicker, better value and just as accurate?

Listeria Precis Methods are the next generation in culture media-based testing with a simplified workflow compared to other culture media methods. Superior performing culture media mean a simpler workflow, easier to read plates and fewer presumptive-positive colonies to confirm.

One plate delivering right first-time results

Blind studies demonstrated growth of all *Listeria* strains tested on Oxoid *Brilliance* Listeria Agar (ISO) after just 20 hours enrichment in Oxoid 24 LEB. Users preferred the selectivity of the Oxoid *Brilliance* Listeria Agar (ISO) plate.

One enrichment broth for all Thermo Scientific *Listeria* methods

Oxoid 24 LEB is the starting point for all Thermo Scientific alternative methods, e.g. Thermo Scientific[™] SureTect[™] Listeria species and Listeria monocytogenes PCR methods.

One loop for all sample types

Single 10 µL microbiological loop inoculation of plates for Listeria Precis Detection and Enumeration Methods.

One third reduced plate inoculation time

Compared to other 'rapid' culture-based methods.

One incubation temperature

A single incubator temperature for enrichment and plate for streamlined laboratory operations.

One 15 minute confirmation method

NEW method for confirming *Listeria* species or *Listeria monocytogenes* direct from the plate.

The Listeria Precis Methods have been certified by NF Validation following the ISO 16140-2:2016 study requirements (Certificate numbers: UNI 03/04-04/05, UNI 03/14-/06/22, UNI 03/05-09/06). The methods enable both *Listeria* spp. and *Listeria monocytogenes* detection and enumeration. The validation scope covers a broad range of foods as well as environmental surfaces.

Listeria Precis Methods

The Listeria Precis Detection Method enables simultaneous and rapid detection of *Listeria* spp. and *Listeria monocytogenes* in food and food production environments, with a simple 15-minute confirmation step. The workflow uses Oxoid 24 LEB to selectively enrich and favor the recovery of *Listeria* strains. This is followed by inoculation of a single Oxoid *Brilliance* Listeria Agar (ISO) plate and finally, rapid confirmation of presumptive-positive colonies with the PrecisCheck Kit strips.

The performance of the Oxoid 24 LEB enables target organisms to recover and multiply to a level that can then be detected by inoculating and incubating Oxoid *Brilliance* Listeria Agar (ISO) plates with just 10 μ L of enrichment. Other rapid culture methods try to overcome inferior performance at this stage by requiring that a 100 μ L volume of enrichment is used. For the Listeria Precis Methods a standard disposable 10 μ L microbiological loop of enrichment was demonstrated to be sufficient to achieve the same Limit of Detection (LOD) as the ISO reference method.

It is commonly known that pipetting at this stage increases the risk of cross-contamination events, with the spread of microdroplets resulting in false-positive results. The use of a disposable $10 \,\mu\text{L}$ microbiological loop limits cross-contamination and also saves handling time when compared to using a pippetor with disposable tips. An independent study showed that when 70 samples were analyzed, the handling time for plate inoculation was reduced by 33%, a saving of 20 minutes for each hour spent on workflow handling.

"Marked contrast of the halo; very little additional flora; size of the halo is more pronounced than the other media from 22 hours"–GM

"Impressive confirmation methodtruly exciting"-CG

Key benefits



Faster time to results Results in under 43 hours, including confirmation testing



10 µL of enrichment* More efficient, with reduced handling



One loop for all sample types Reducing the possibility of crosscontamination

Oxoid 24 LEB enhances *Listeria* recovery and growth and restricts the growth of background microflora

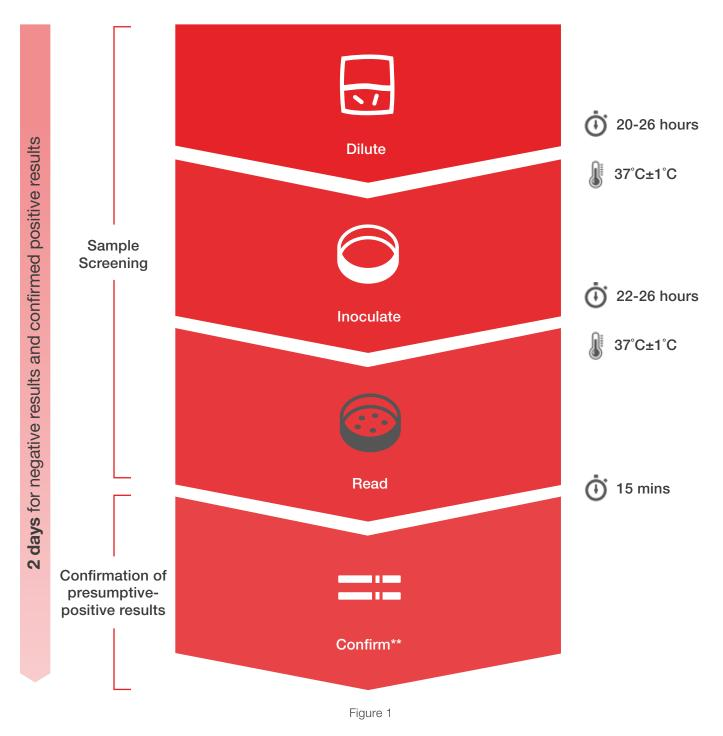
Delivering accurate first-time results

*The performance of the Oxoid 24 LEB enables the target organism to recover and multiply to a level that can then be detected on Oxoid *Brilliance* Listeria Agar (ISO) inoculated with just 10 μ L of enrichment, where other rapid culture methods require 100 μ L volume of enrichment.

Can your lab afford not to use Listeria Precis Methods?

The Listeria Precis Methods offer multiple benefits in handling, performance and time to result when compared to other rapid chromogenic culture-based methods, and significant time and handling savings when compared to ISO reference methods helping laboratories to streamline workflow and provide more accurate rapid results.

Listeria Precis Detection Method workflow



**Alternative confirmation tests may be used in place of the PrecisCheck Listeria species and PrecisCheck L. monocytogenes Kits, e.g. Microbact Listeria 12L Kit, O.B.I.S. Mono. Please refer to the Listeria Precis Methods instructions for use (available on request).

Listeria Precis Method Products

thermo scientific

Ordering information

	Description	Format	Order Code			
	24 LEB Base (dehydrated culture medium)	500 g (makes 7 L)	CM1107B			
		5 Kg (makes 70 L)	CM1107T			
(24 LEB Base (prepared medium)	10 x 225 mL bottles	BO1205S			
id (24 LEB	Plus					
	24 LEB Selective Supplement	10 vials (each for 500 mL)	SR0243E			
Oxo roth	(Listeria Precis Detection Method only)					
tific rt Bı	Or					
cien	FitBag 24 LEB (ready to rehydrate medium with selective supplement)	30 x 2.7 L	DF1107A			
Thermo Scientific Oxoid 24 Listeria Enrichment Broth (24 LEB)		20 x 4.5 L	DF1107B			
	QuickBag 24 LEB (ready to rehydrate medium with selective supplement)	10 x 9 L 3 x 2.7 L	DF1107C DQ1107A			
	Quickbag 24 LLD (ready to renyurate medium with selective supplement)	2 x 2.5 L	DQ1107F			
	Dry-Bags 24 LEB (ready to rehydrate medium with selective supplement)	5 x 20 L	DB1107V			
			BBHOI			
	24 LEB Buffer Supplement	24 bottles of 10 mL	BO1339E			
	(added to all formats of 24 LEB for Listeria Precis Detection Method only)	(each for 225 mL)				
	·					
	ONE Broth Listeria Base (deydrated culture medium)	500 g (makes 11.3 L)	CM1066E			
fic eria		5 Kg (makes 113 L)	CM1066			
ienti 1 Liste	ONE Broth Listeria Base (prepared medium)	10 x 225 mL bottles	BO10665			
Thermo Scientific Oxoid ONE Broth Listeria	Plus					
Brd	ONE Broth Listeria Selective Supplement	10 vials (each for 500 mL)	SR02348			
The		10 vials (each for 2.25 L)	SR0243E			
	ReadyBags ONE Broth Listeria (ready to use medium)	3 x 3 L bags	FR60031			
	Brilliance Listeria Agar (ISO) Base (dehydated culture medium)	500 g (makes 7 L)	CM1212E			
Thermo Scientific Oxoid <i>filliance</i> Listeria Agar (ISC		5 Kg (makes 70 L)	CM1212			
	Brilliance Listeria Agar (ISO) Base (prepared medium for pour plates)	10 x 200 mL bottles	BO1370Z			
	Plus					
	Brilliance Listeria Agar (ISO) Selective Supplement	10 vials (each for 500 mL)	SR0257E			
		10 vials (each for 200 mL)	SR0257E			
	Plus					
	Brilliance Listeria Agar (ISO) Differential Supplement	10 vials (each for 500 mL)	SR0258E			
		10 vials (each for 200 mL)	SR0258E			
	Or		DO10004			
	Brilliance Listeria Agar (ISO) Plates	Pack of 10 x 90 mm plates	PO1298A PO5332A			
	Thermo Scientific PrecisCheck Listeria species Kit	45 test strips	LF0100A			
	Thermo Scientific PrecisCheck Listeria monocytogenes Kit	50 test strips	LF0200A			
	Or Creation Contraction Contra					
	Thermo Scientific Microbact Listeria 12L Kit	20 tests	MB11284			
	Or					
	Thermo Scientific Biochemical Identification System (O.B.I.S.) Mono	60 tests	ID0600N			
	(Differentiates <i>L. mono</i> from other <i>Listeria</i> species)					

*Not available in all countries, please check with your local supplier for availability and alternative order code.

Learn more about Listeria Precis[™] Methods at **thermofisher.com/listeria-precis**

Distributed by Fisher Scientific. Contact us today:

In the United States Order online: fishersci.com Call customer service: 1-800-766-7000

ENRICHMENT

DETECTION

CONFIRMATION

