

## Laxco Microscope Systems For Clinical Applications

SeBa™ Digital Imaging Systems LMC Series Upright Microscopes





### ROUTINE CLINICAL

SEBA 3 DIGITAL IMAGING SYSTEMS	5
LMC3000 UPRIGHT MICROSCOPES	10

### PATHOLOGY

SEBA PRO 4B DIGITAL IMAGING SYSTEMS	6
SEBA PRO 5 DIGITAL IMAGING SYSTEMS	8
LMC4000 UPRIGHT MICROSCOPES	12
LMC5000 UPRIGHT MICROSCOPES	18

### HEMATOLOGY

SEBA PRO 4B DIGITAL IMAGING SYSTEMS	6
LMC4000 UPRIGHT MICROSCOPES	12
LMC5000 UPRIGHT MICROSCOPES	18

### MICROBIOLOGY

SEBA PRO 4B DIGITAL IMAGING SYSTEMS	6
SEBA PRO 5 DIGITAL IMAGING SYSTEMS	8
LMC4000 UPRIGHT MICROSCOPES	12
LMC5000 UPRIGHT MICROSCOPES	18

# TABLE OF CONTENTS

### CYTOLOGY

SEBA PRO 4B DIGITAL IMAGING SYSTEMS			
	10		

LMC4000 UPRIGHT MICROSCOPES12LMC5000 UPRIGHT MICROSCOPES18

### URINALYSIS

SEBA PRO 4B DIGITAL IMAGING SYSTEMS	6
LMC4000 UPRIGHT MICROSCOPES	12

### MULTI-OBSERVATION

LMC4000 UPRIGHT MICROSCOPES					
LMC5000 UPRIGHT MICROSCOPES	12				

## FLUORESCENCE AND FISH

LMC3000 UPRIGHT MICROSCOPES					
LMC4000 UPRIGHT MICROSCOPES	16				

LMC5000 UPRIGHT MICROSCOPES 20





## Microscopy Refocused

#### SIMPLE, SEAMLESS INTEGRATION

#### • View

Comfortably view live and captured images on the large touchscreen display or project them to a screen via HDMI

#### • Capture

Quickly capture images and upload them to the SeBaShare<sup>™</sup> cloud or save to a USB drive

#### • Collaborate

Our secure SeBaShare cloud allows users to easily share images with colleagues, labs, and collaborators anywhere online







© 2016 LAXCO INC. All rights reserved.









#### **KEY FEATURES**

- 5-position objective nosepiece
- 9.7" full retina touchscreen display
- 5MP color camera
- Individual user login via access card(s)
- Easily capture, review, measure, print, and annotate images
- Brightfield, darkfield, simple polarization, and phase contrast
- Upload images to SeBaShare or save to USB drive
- User-friendly touchscreen interface
- Parfocal, parcentric, infinity plan achro optical system

SeBa changes the way you view your microscope by simplifying the complexities of a traditional microscope. Its seamless integration of camera, computer and monitor creates an easy-to-use, all-in-one digital microscope that is perfect for any environment. SeBa brings collaboration, teaching, routine scanning, and image documentation into the next generation! Innovative technology including SeBaAccess<sup>™</sup> and the SeBaShare<sup>™</sup> cloud.

\*SeBA Acess™

SeBaAccess allows a user to automatically log into his or hers own unique SeBaShare account by simply placing his or hers SeBaAccess card up against the SeBa™ logo on the front SeBa head. The SeBa star's green LED will light up, and a message will pop up at the bottom of the screen to indicate you have successfully logged in. Once logged in, simply click on the SeBaShare icon to upload that image to the SeBaShare account for later retrieval or viewing.

CAPTURE.... CLOUD.... COLLABORATE....

## ROUTINE CLINICAL CONFIGURATION

CAT. ND.	HEAD	CAMERA	OBJECTIVES	OPTICS	CONTRAST METHOD	CONDENSER	ILLUM	OBJECTIVE TURRET
SEBA3RC3	SEBA 9.7" DISPLAY	5MP	4X, 10X, 40X, 100X Oil, PLAN ACHROMAT	INFINITY, 22MM FOV	BRIGHTFIELD	1.25 N.A. ABBE	3W LED	5 POS



# \*SEBA PRO 4B CLINICAL

- PATHOLOGY
- HISTOLOGY
- HEMATOLOGY
- MICROBIOLOGY
- CYTOLOGY
- URINALYSIS

#### **KEY FEATURES**

- Binocular head with 22mm FOV 10x eyepieces
- 5-position objective nosepiece
- 9.7", 2736 x 1824 display with 10-point multi-touch
- 16MP Color camera
- Individual user login via access card(s)
- Easily capture, review, measure, print, and annotate images
- · Brightfield, darkfield, simple polarization, and phase contrast
- Upload images to SeBaShare or save to USB drive
- Parfocal and parcentric infinity optical system
- Plan Achromat objectives standard, Plan Fluor (Optional)

SeBa changes the way you view your microscope by simplifying the complexities of a traditional microscope. Its seamless integration of camera, computer and monitor creates an easy-to-use, all-in-one digital microscope that is perfect for any environment. SeBa brings collaboration, teaching, routine scanning, and image documentation into the next generation!

C LAXCO



SeBaAccess allows a user to automatically log into his or hers own unique SeBaShare™ account by simply placing his or hers SeBaAccess™ card up against the SeBa™ logo on the front SeBa head. The SeBa star's green LED will light up, and a toast will pop up at the bottom of the scan to indicate you have successfully logged in. Once logged in, simply click on the SeBaShare icon to upload that image to the SeBaShare account for later retrieval or viewing.



BRIGHTEIEL D

PHASE CONTRAST

CROSS POLARIZATION

## PATHOLOGY/HISTOLOGY CONFIGURATIONS

CAT. NO.	HEAD	CAMERA	OBJECTIVES	OPTICAL SYSTEM	CONTRAST METHOD	CONDENSER	ILLUM	OBJECTIVE TURRET
SEBAP4BPC1	SEBA 9.7" DISPLAY WITH BINOC	16MP	1.25x APO, 4x, 10x, 20x, 40x PLAN FLUOR, 60x PLAN ACH	INFINITY, 22mm FDV	BRIGHTFIELD	0.9 N.A. CONDENSER WITH SWING-OUT LENS	3W LED	6 POS
SEBAP4BPC2	SEBA 9.7" DISPLAY WITH BINOC	16MP	2x, 4x, 10x, 20x, 40x, 60x PLAN ACHROMAT	INFINITY, 22mm FOV	BRIGHTFIELD	0.9 N.A. CONDENSER WITH SWING-OUT LENS	3W LED	6 POS
SEBAP4BPC3	SEBA 9.7" DISPLAY WITH BINOC	16MP	4x, 10x, 20x, 40x, 60x PLAN ACHROMAT	INFINITY, 22mm FOV	BRIGHTFIELD	1.2 N.A. CONDENSER WITH SWING-OUT LENS	3W LED	5 POS
SEBAP4BPC4	SEBA 9.7" DISPLAY WITH BINOC	16MP	1.25x APO, 4x, 10x, 20x, 40x PLAN FLUOR, 60x PLAN ACH	INFINITY, 22mm FDV	BRIGHTFIELD WITH GOUT KIT	0.9 N.A. CONDENSER WITH SWING-OUT LENS	3W LED	6 POS
SEBAP4BPC5	SEBA 9.7" DISPLAY WITH BINOC	16MP	2x, 4x, 10x, 20x, 40x, 60x PLAN ACHROMAT	INFINITY, 22mm FOV	BRIGHTFIELD WITH GOUT KIT	0.9 N.A. CONDENSER WITH SWING-OUT LENS	3W LED	6 POS
SEBAP4BPC6	SEBA 9.7" DISPLAY WITH BINOC	16MP	4x, 10x, 20x, 40x, 60x PLAN ACHROMAT	INFINITY, 22mm FOV	BRIGHTFIELD WITH GOUT KIT	1.2 N.A. CONDENSER WITH SWING-OUT LENS	3W LED	5 POS

## HEMATOLOGY CONFIGURATIONS

CAT. NO.	HEAD	CAMERA	OBJECTIVES	OPTICAL SYSTEM	CONTRAST METHOD	CONDENSER	ILLUM	OBJECTIVE TURRET
SEBAP4BHC1	SEBA 9.7" DISPLAY WITH BINOC	16MP	10x, 40x, 50x oil, 100x oil PLAN ACHROMAT	INFINITY, 22mm FOV	BRIGHTFIELD	1.2 N.A. CONDENSER WITH SWING-OUT LENS	3W LED	5 POS
SEBAP4BHC2	SEBA 9.7" DISPLAY WITH BINOC	16MP	10x, 40x, 50x oil, 100x oil PLAN ACHROMAT	INFINITY, 22mm FOV	BRIGHTFIELD WITH GOUT KIT	1.2 N.A. CONDENSER WITH SWING-OUT LENS	3W LED	5 POS

## MICROBIOLOGY CONFIGURATIONS

CAT. NO.	HEAD	CAMERA	OBJECTIVES	OPTICAL SYSTEM	CONTRAST METHOD	CONDENSER	ILLUM	OBJECTIVE TURRET
SEBAP4BMC1	SEBA 9.7" DISPLAY WITH BINOC	16MP	10x, 40x, 100x oil PLAN ACHROMAT	INFINITY, 22mm FOV	BRIGHTFIELD	1.2 N.A. CONDENSER WITH SWING-OUT LENS	3W LED	5 POS

## CYTOLOGY CONFIGURATIONS

CAT. NO.	HEAD	CAMERA	OBJECTIVES	OPTICAL SYSTEM	CONTRAST METHOD	CONDENSER	ILLUM	OBJECTIVE TURRET
SEBAP4BCC1	SEBA 9.7" DISPLAY WITH BINOC	16MP	4x, 10x, 20x, 40x PLAN FLUOR, 60x PLAN ACHROMAT	INFINITY, 22mm FOV	BRIGHTFIELD	1.2 N.A. CONDENSER WITH SWING-OUT LENS	3W LED	5 POS
SEBAP4BCC2	SEBA 9.7" DISPLAY WITH BINOC	16MP	4x, 10x, 20x, 40x, 60x PLAN ACHROMAT	INFINITY, 22mm FOV	BRIGHTFIELD	1.2 N.A. CONDENSER WITH SWING-OUT LENS	3W LED	5 POS

## URINALYSIS CONFIGURATIONS

CAT. NO.	HEAD	CAMERA	OBJECTIVES	OPTICAL SYSTEM	CONTRAST METHOD	CONDENSER	ILLUM	OBJECTIVE TURRET
SEBAP4BUR1	SEBA 9.7" DISPLAY WITH BINOC	16MP	10x, 40x, 100x PHASE CONTRAST PLAN ACHROMAT	INFINITY, 22mm FOV	BRIGHTFIELD, PHASE CONTRAST, POLARIZATION	1.25 N.A. PHASE CONTRAST TURRET CONDENSER	3W LED	5 POS



# \*SEBA PRO







## CLINICAL

- PATHOLOGY
- HISTOLOGY
- HEMATOLOGY
- MICROBIOLOGY
- CYTOLOGY
- URINALYSIS

#### **KEY FEATURES**

- 6-position objective nosepiece
- 12.3", 2048 x 1536 display with 10-point multi-touch
- 16MP color camera
- Individual user login via access card(s)
- Easily capture, review, measure, print, and annotate images
- Brightfield illumination
- Upload images to SeBaShare or save to USB drive
- Parfocal and parcentric infinity optical system
- Plan Fluor objectives standard, Plan Achromat (Optional)
- X/Y rackless wire-driven stage
- Integrated LBD and ND filters

SeBa changes the way you view your microscope by simplifying the complexities of a traditional microscope. Its seamless integration of camera, computer and monitor creates an easy-to-use, all-in-one digital microscope that is perfect for any environment. SeBa brings collaboration, teaching, routine scanning, and image documentation into the next generation!



SeBaAccess allows a user to automatically log into his or hers own unique SeBaShare<sup>™</sup> account by simply placing his or hers SeBaAccess<sup>™</sup> card up against the SeBa<sup>™</sup> logo on the front SeBa head. The SeBa star's green LED will light up, and a toast will pop up at the bottom of the scan to indicate you have successfully logged in. Once logged in, simply click on the SeBaShare icon to upload that image to the SeBaShare account for later retrieval or viewing.

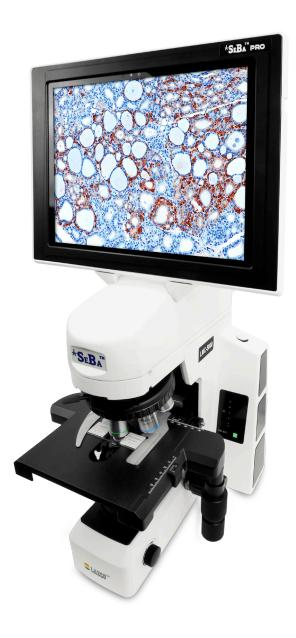


## PATHOLOGY/HISTOLOGY CONFIGURATIONS

CAT. NO.	HEAD	CAMERA	OBJECTIVES	OPTICAL SYSTEM	CONTRAST METHOD	CONDENSER	ILLUM	OBJECTIVE TURRET
SEBAP5PC1	SEBA 12.3" DISPLAY	16MP	1.25x APO, 4x, 10x, 20x, 40x PLAN FLUOR, 60x PLAN ACH	INFINITY, 22MM FOV	BRIGHTFIELD	0.9 N.A CONDENSER WITH SWING-OUT LENS	5W LED	6 POS WITH SLIDER

## MICROBIOLOGY CONFIGURATIONS

CAT. NO.	HEAD	CAMERA	OBJECTIVES	OPTICAL SYSTEM	CONTRAST METHOD	CONDENSER	ILLUM	OBJECTIVE TURRET
SEBAP5MC1	SEBA 12.3" DISPLAY	16MP	10x, 40x, 100x oil PLAN FLUOR	INFINITY, 22MM FOV	BRIGHTFIELD	0.9 N.A CONDENSER WITH SWING-OUT LENS	5W LED	6 POS WITH SLIDER





## LMC-3000 Series ROUTINE CLINICAL













#### **KEY FEATURES**

- Single high-powered LED
- Carrying handle
- Stable main body
- Brightfield, darkfield, simple polarization, phase contrast, and fluorescence illumination
- High-contrast, broad-beam optical design

#### STAND

- Rack and pinion focusing mechanism for smooth focusing control
- Stable main body design
- X/Y mechanical stage
- Built-in carrying handle for easy transportation of microscope
- Coarse and fine focus adjustment
- Reversed quintuple or quadruple nosepiece
- Full Koehler illumination with field and iris diaphragm

#### **BINOCULAR & TRINOCULAR OPTICS**

- 360° rotating binoculars
- 50 to 75mm interpupillary distance
- Rubber eyecups
- Diopter adjustments

#### EYEPIECES

- 10x magnification, with 20mm widefield eyepieces
- Optional ability to lock eyepieces

#### ILLUMINATION

- 3-watt bright white LED
- Removable LED tray
- Adjustable
- Maintains constant color temperature
- 50,000-hourlife span

#### LED FLUORESCENCE

- 25,000-hour life span
- No alignment needed
- LED wavelength specific to filter set
- Adjustable light intensity
- High signal-to-noise ratio
- Stable light excitation energy
- No warm-up or cool-down time
- Produces no harmful UV light
- Powered by optional battery pack





## **BRIGHTFIELD CONFIGURATIONS**

CAT. NO.	HEAD	EYEPIECES	OBJECTIVES	OPTICAL SYSTEM	CONTRAST METHOD	CONDENSER	ILLUM	OBJECTIVE TURRET
LMC3RC1	BINOCULAR	PLAN 10X/20mm	4x, 10x, 40x, 100x oil PLAN ACHROMAT	INFINITY, 22mm FOV	BRIGHTFIELD	1.25 N.A. ABBE	3W LED	5 POS
LMC3RC2	TRINOCULAR	PLAN 10X/20mm	4x, 10x, 40x, 100x oil PLAN ACHROMAT	INFINITY, 22mm FOV	BRIGHTFIELD	1.25 N.A. ABBE	ЗW LED	5 POS

## FLUORESCENCE CONFIGURATIONS

CAT. NO.	HEAD	EYEPIECES	OBJECTIVES	OPTICAL SYSTEM	CONTRAST METHOD	FILTER SET	CONDENSER	ILLUM	OBJECTIVE TURRET
LMC3RC4	TRINOCULAR	PLAN 10X/20mm	4x, 10x, 40x, 100x oil PLAN ACHROMAT	INFINITY, 22mm FOV	BRIGHTFIELD, GFP LED FLUORESCENCE	EGFP/GFP/FITC (EX: 470/20, EM: 525/20)	1.25 N.A. ABBE	ЗW LED	5 POS
LMC3RC5	TRINOCULAR	PLAN 10X/20mm	4x, 10x, 40x, 100x oil PLAN ACHROMAT	INFINITY, 22mm FOV	BRIGHTFIELD, RFP LED FLUORESCENCE	Texas RED/XCy3.5/Mito Tracker Red (EX: 470/20, EM: 525/20)	1.25 N.A. ABBE	3W LED	5 POS
LMC3RC6	TRINOCULAR	PLAN 10X/20mm	4x, 10x, 40x, 100x oil PLAN ACHROMAT	INFINITY, 22mm FOV	BRIGHTFIELD, DAPI LED FLUORESCENCE	DAPI/Hoechst/AMCA/ AMCA-X Blue/Alexa Fluor 350 (EX 365/25, EM: 460/25)	1.25 N.A. ABBE	3W LED	5 POS
LMC3RC7	TRINOCULAR	PLAN 10X/20mm	4x, 10x, 40x, 100x oil PLAN ACHROMAT	INFINITY, 22mm FOV	BRIGHTFIELD, TB LED FLUORESCENCE	Tuberculosis (TB)/Aur- amine O/wtGFP (EX 450/25, EM 485 LP)	1.25 N.A. ABBE	ЗW LED	5 POS



**CLINICAL** 

PATHOLOGY

HISTOLOGY

CYTOLOGY

URINALYSIS

HEMATOLOGY

MICROBIOLOGY

## LMC-4000 Series



PHASE CONTRAST



#### **KEY FEATURES**

- Y-shaped body for maximum stability
- Carrying handle
- Stable main body
- Brightfield, darkfield, polarization, metallurgical, phase contrast, and fluorescence contrast methods

LAXCO

- High-contrast, broad beam optical design
- Modular design allows for flexibility in system configuration 100% customizable for every need

#### OPTICAL SYSTEM

- Infinity-corrected optical system
- Plan Achromat objectives standard, Plan Fluor (optional)
- Wide range of magnifications: 2X, 4x, 10x, 20x, 40x, 60x and 100x
- Anti-reflective coatings on optics
- · Sharp images with bright natural color
- Parcentric and parfocal objectives

#### TRINOCULAR OPTICS

- 10x eyepieces with 22mm widefield eyepieces
- 50 to 75mm interpupillary distance
- Light splitting ratio 0:100/50:50 (0:100/100:0 on FL models)
- Rubber eyecups
- Diopter adjustment
- Tilting ergonomic head and standard fixed eyepiece configurations available

#### STAND

- Large, sturdy base designed for the lab environment
- Rack and pinion focusing mechanism for smooth focus control
- Rackless, X/Y mechanical stage with adjustable tension
- Built-in carrying handle for easy transportation of microscope
- Coarse and fine focus adjustment
- Reversed quintuple nosepiece
- Full Koehler illumination with field and iris diaphragm

## PATHOLOGY/HISTOLOGY CONFIGURATIONS

CAT. NO.	HEAD	EYEPIECES	OBJECTIVES	OPTICAL SYSTEM	CONTRAST METHOD	CONDENSER	ILLUM	OBJECTIVE TURRET
LMC4PC1	TRINOCULAR	PLAN 10X/22mm	1.25x APO, 4x, 10x, 20x, 40x PLAN FLUOR, 60x PLAN ACH	INFINITY, 22mm FOV	BRIGHTFIELD	0.9 N.A. CONDENSER WITH SWING-OUT LENS	5W LED	6 POS
LMC4PC2	TILTING TRINOCULAR	PLAN 10X/22mm	1.25x APO, 4x, 10x, 20x, 40x PLAN FLUOR, 60x PLAN ACH	INFINITY, 22mm FOV	BRIGHTFIELD	0.9 N.A. CONDENSER WITH SWING-OUT LENS	5W LED	6 POS
LMC4PC3	TRINOCULAR	PLAN 10X/22mm	2x, 4x, 10x, 20x, 40x, 60x PLAN ACHROMAT	INFINITY, 22mm FOV	BRIGHTFIELD	0.9 N.A. CONDENSER WITH SWING-OUT LENS	5W LED	6 POS
LMC4PC4	TILTING TRINOCULAR	PLAN 10X/22mm	2x, 4x, 10x, 20x, 40x, 60x PLAN ACHROMAT	INFINITY, 22mm FOV	BRIGHTFIELD	0.9 N.A. CONDENSER WITH SWING-OUT LENS	5W LED	6 POS
LMC4PC11	TRINOCULAR	PLAN 10X/22mm	1.25x APO, 4x, 10x, 20x, 40x PLAN FLUOR, 60x PLAN ACH	INFINITY, 22mm FOV	BRIGHTFIELD WITH GOUT KIT	0.9 N.A. CONDENSER WITH SWING-OUT LENS	5W LED	6 POS
LMC4PC12	TILTING TRINOCULAR	PLAN 10X/22mm	1.25x APO, 4x, 10x, 20x, 40x PLAN FLUOR, 60x PLAN ACH	INFINITY, 22mm FOV	BRIGHTFIELD WITH GOUT KIT	0.9 N.A. CONDENSER WITH SWING-OUT LENS	5W LED	6 POS
LMC4PC13	TRINOCULAR	PLAN 10X/22mm	2x, 4x, 10x, 20x, 40x, 60x PLAN ACHROMAT	INFINITY, 22mm FOV	BRIGHTFIELD WITH GOUT KIT	0.9 N.A. CONDENSER WITH SWING-OUT LENS	5W LED	6 POS
LMC4PC14	TILTING TRINOCULAR	PLAN 10X/22mm	2x, 4x, 10x, 20x, 40x, 60x PLAN ACHROMAT	INFINITY, 22mm FOV	BRIGHTFIELD WITH GOUT KIT	0.9 N.A. CONDENSER WITH SWING-OUT LENS	5W LED	6 POS



#### DUAL VIEW FACE-TO-FACE

CAT. NO.	HEAD	EYEPIECES	POINTER	OBJECTIVES	OPTICAL SYSTEM	CONTRAST METHOD	CONDENSER	ILLUM	OBJECTIVE TURRET
LMC4PC9	TILTING TRINOCULAR AND BINOCULAR	PLAN 10X/22mm	LED arrow pointer, 3 color (RGB)	2x, 4x, 10x, 20x, 40x, 60x PLAN ACHROMAT	INFINITY, 22mm FOV	BRIGHTFIELD	0.9 N.A. CONDENSER WITH SWING-OUT LENS	5W LED	6 POS
LMC4PC10	TILTING TRINOCULAR AND BINOCULAR	PLAN 10X/22mm	LED arrow pointer, 3 color (RGB)	1.25x APO, 4x, 10x, 20x, 40x PLAN FLUOR, 60x PLAN ACH	INFINITY, 22mm FOV	BRIGHTFIELD	0.9 N.A. CONDENSER WITH SWING-OUT LENS	5W LED	6 POS
LMC4PC15	TILTING TRINOCULAR AND BINOCULAR	PLAN 10X/22mm	LED arrow pointer, 3 color (RGB)	2x, 4x, 10x, 20x, 40x, 60x PLAN ACHROMAT	INFINITY, 22mm FOV	BRIGHTFIELD WITH GOUT KIT	0.9 N.A. CONDENSER WITH SWING-OUT LENS	5W LED	6 POS
LMC4PC16	TILTING TRINOCULAR AND BINOCULAR	PLAN 10X/22mm	LED arrow pointer, 3 color (RGB)	1.25x APO, 4x, 10x, 20x, 40x PLAN FLUOR, 60x PLAN ACH	INFINITY, 22mm FOV	BRIGHTFIELD WITH GOUT KIT	0.9 N.A. CONDENSER WITH SWING-OUT LENS	5W LED	6 POS



## HEMATOLOGY CONFIGURATIONS

CAT. NO.	HEAD	EYEPIECES	OBJECTIVES	OPTICAL SYSTEM	CONTRAST METHOD	CONDENSER	ILLUM	OBJECTIVE TURRET
LMC4HC1	TRINOCULAR	PLAN 10X/22mm	10x, 40x, 50x oil, 100x oil PLAN ACHROMAT	INFINITY, 22mm FDV	BRIGHTFIELD	1.2 N.A. CONDENSER WITH SWING-OUT LENS	3W LED	5 POS
LMC4HC2	TILTING TRINOCULAR	PLAN 10X/22mm	10x, 40x, 50x oil, 100x oil PLAN ACHROMAT	INFINITY, 22mm FOV	BRIGHTFIELD	1.2 N.A. CONDENSER WITH SWING-OUT LENS	3W LED	6 POS
LMC4HC3	TRINOCULAR	PLAN 10X/22mm	10x, 40x, 50x oil, 100x oil PLAN ACHROMAT	INFINITY, 22mm FOV	BRIGHTFIELD WITH GOUT KIT	1.2 N.A. CONDENSER WITH SWING-OUT LENS	3W LED	5 POS
LMC4HC4	TILTING TRINOCULAR	PLAN 10X/22mm	10x, 40x, 50x oil, 100x oil PLAN ACHROMAT	INFINITY, 22mm FOV	BRIGHTFIELD WITH GOUT KIT	1.2 N.A. CONDENSER WITH SWING-OUT LENS	3W LED	6 POS

## MICROBIOLOGY CONFIGURATIONS

CAT. NO.	HEAD	EYEPIECES	OBJECTIVES	OPTICAL SYSTEM	CONTRAST METHOD	CONDENSER	ILLUM	OBJECTIVE TURRET
LMC4MC1	TRINOCULAR	PLAN 10x/22mm	10x, 40x, 100x oil PLAN ACHROMAT	INFINITY, 22mm FOV	BRIGHTFIELD	1.2 N.A. CONDENSER WITH SWING-OUT LENS	3W LED	5 POS
LMC4MC2	TILTING TRINOCULAR	PLAN 10x/22mm	10x, 40x, 100x oil PLAN ACHROMAT	INFINITY, 22mm FDV	BRIGHTFIELD	1.2 N.A. CONDENSER WITH SWING-OUT LENS	3W LED	6 POS

## CYTOLOGY CONFIGURATIONS

CAT. NO.	HEAD	EYEPIECES	OBJECTIVES	OPTICAL SYSTEM	CONTRAST METHOD	CONDENSER	ILLUM	OBJECTIVE TURRET
LMC4CC1	TRINOCULAR	PLAN 10x/22mm	4X, 10x, 40x PLAN ACHROMAT	INFINITY, 22mm FOV	BRIGHTFIELD	1.2 N.A. CONDENSER WITH SWING-OUT LENS	3W LED	5 POS
LMC4CC2	TILTING TRINOCULAR	PLAN 10x/22mm	4X, 10x, 40x PLAN FLUOR	INFINITY, 22mm FOV	BRIGHTFIELD	1.2 N.A. CONDENSER WITH SWING-OUT LENS	3W LED	6 POS
LMC4CC3	TRINOCULAR	PLAN 10x/22mm	4X, 10x, 20X 40x, 60X PLAN ACHROMAT	INFINITY, 22mm FOV	BRIGHTFIELD	1.2 N.A. CONDENSER WITH SWING-OUT LENS	3W LED	5 POS
LMC4CC4	TILTING TRINOCULAR	PLAN 10x/22mm	4x, 10x, 20x, 40x PLAN FLUOR, 60x PLAN ACH	INFINITY, 22mm FDV	BRIGHTFIELD	1.2 N.A. CONDENSER WITH SWING-OUT LENS	3W LED	6 POS

## URINALYSIS CONFIGURATIONS

CAT. NO.	HEAD	EYEPIECES	OBJECTIVES	OPTICAL SYSTEM	CONTRAST METHOD	CONDENSER	ILLUM	OBJECTIVE TURRET
LMC4UC1	TRINOCULAR	PLAN 10x/22mm	10x, 40x, 100x oil PH PLAN ACHROMAT	INFINITY, 22mm FOV	BRIGHTFIELD, PHASE CONTRAST, POLARIZATION	1.25 N.A. PHASE CONTRAST TURRET CONDENSER	3W LED	5 POS
LMC4UC1	TILTING TRINOCULAR	PLAN 10x/22mm	10x, 40x, 100x oil PH PLAN ACHROMAT	INFINITY, 22mm FOV	BRIGHTFIELD, PHASE CONTRAST, POLARIZATION	1.25 N.A. PHASE CONTRAST TURRET CONDENSER	3W LED	6 POS

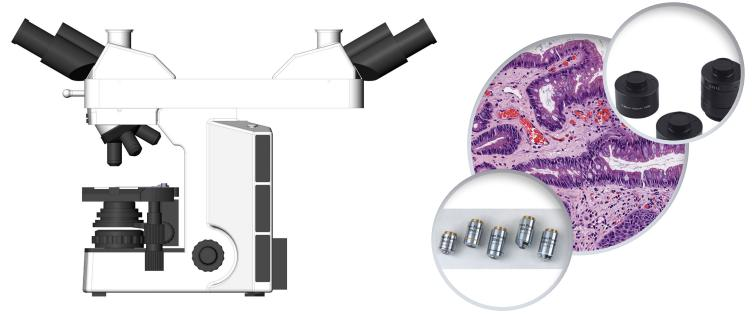
## LMC-4000 Series



## CLINICAL

- PATHOLOGY
- HISTOLOGY
- HEMATOLOGY
- MICROBIOLOGY
- CYTOLOGY
- URINALYSIS







## LMC-4000 Series LED FLUORESCENCE

MICROBIOLOGY





#### LED FLUORESCENCE

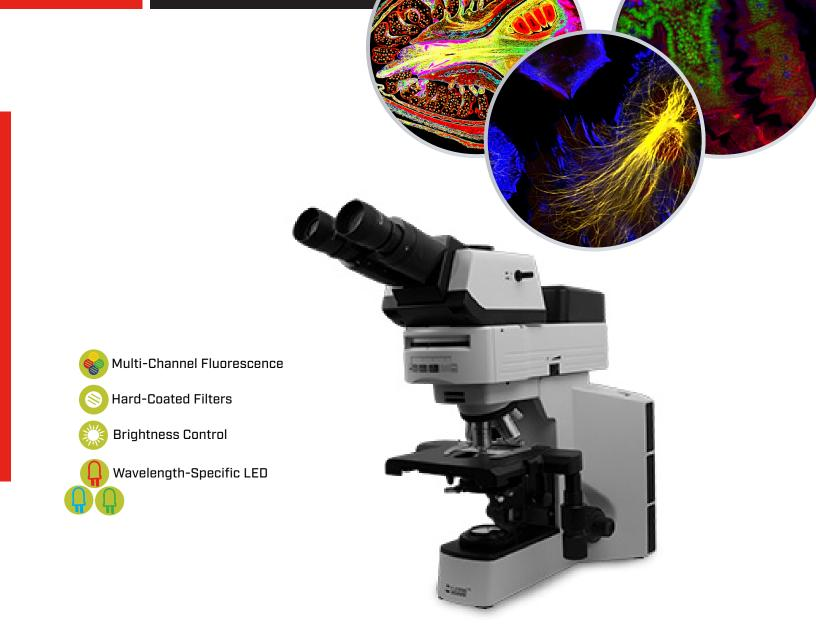
- 25,000-hour life span
- No alignment needed
- LED wave length specific to filter set
- Adjustable light intensity
- High signal-to-noise ratio
- Stable light excitation energy
- No warm-up or cool-down time
- Produces no harmful UV light
- Powered by optional battery pack

#### **KEY FEATURES**

- Y-shaped body for maximum stability
- Carrying handle
- Stable main body
- Brightfield, darkfield, polarization, metallurgical, phase contrast, and fluorescence contrast methods
- High-contrast, broad-beam optical design
- Modular design allows for flexibility in system configuration
   100% customizable for every need

#### OPTICAL SYSTEM

- Infinity-corrected optical system
- Plan Achromat objectives standard, Plan Fluor (optional)
- Wide range of magnifications: 2X, 4x, 10x, 20x, 40x, 60x and 100x
- Anti-reflective coatings on optics
- Sharp images with bright natural color
- Parcentric and parfocal objectives



## MICROBIOLOGY FLUORESCENCE CONFIGURATIONS

CAT. NO.	HEAD	EYEPIECES	OBJECTIVES	OPTICAL SYSTEM	CONTRAST METHOD	FILTER SET	CONDENSER	ILLUM	OBJECTIVE TURRET
LMC4MC3	TRINOCULAR	PLAN 10X/22mm	4x, 10x, 40x, 100x oil PLAN FLUOR	INFINITY, 22mm FOV	BRIGHTFIELD, LED FLUORESCENCE	<ol> <li>DAPI/Hoechst/Alexa Fluor 350 (EX 365/25, EM: 460/25)</li> <li>EGFP/GFP/FITC (EX: 470/20, EM: 525/20)</li> <li>Texas RED/XCy3.5 (EX: 470/20, EM: 525/20)</li> </ol>	1.2 N.A. CONDENSER WITH SWING-OUT LENS	3W LED	5 POS
LMC4MC4	TILTING TRINOCULAR	PLAN 10X/22mm	4x, 10x, 40x, 100x oil PLAN FLUOR	INFINITY, 22mm FOV	BRIGHTFIELD, LED FLUORESCENCE	<ol> <li>DAPI/Hoechst/Alexa Fluor 350         <ul> <li>(EX 365/25, EM: 460/25)</li> <li>(2) EGFP/GFP/FITC</li></ul></li></ol>	1.2 N.A. CONDENSER WITH SWING-OUT LENS	3W LED	6 POS



## LMC-5000 Series







## CLINICAL

- PATHOLOGY
- HISTOLOGY
- HEMATOLOGY
- MICROBIOLOGY
- CYTOLOGY

#### **KEY FEATURES**

- Large T-shaped body for maximum stability
- Carrying handle
- Stable main body
- Brightfield, Metallurgical, & Fluorescence Contrast Methods
- High-contrast, broad-beam optical design
- Modular design allows for flexibility in system configuration - 100% customizable for every need

#### STAND

- Modular frame design
- Integrated LBD and ND filters
- Stable main body design
- Rackless, wire driven X/Y mechanical stage
- Coaxial focus drive, with focus range of 25mm and 1µ m precision
- Reversed 6-position nosepiece (7-position optional)
- 12V/100W halogen-transmitted illumination
- Full Koehler illumination with field and iris diaphragm

#### OPTICAL SYSTEM

- Infinity-corrected optical system
- Plan Fluor objectives

.

- Wide range of magnifications: 2x, 4x, 10x, 20x, 40x, 60x, 50X Oil and 100x
- Anti-reflective coatings on optics
- Sharp images with color corrected optics
- Parcentric and parfocal objectives



## PATHOLOGY/HISTOLOGY CONFIGURATIONS

CAT. NO.	HEAD	EYEPIECES	OBJECTIVES	OPTICAL SYSTEM	CONTRAST METHOD	CONDENSER	ILLUM	OBJECTIVE TURRET
LMC4PC1	TRINOCULAR	PLAN 10X/25mm	1.25x APO, 4x, 10x, 20x, 40x PLAN FLUOR 60x PLAN ACH	INFINITY, 25mm FOV	BRIGHTFIELD	0.9 N.A. CONDENSER WITH SWING-OUT LENS	5W LED	6 POS

## HEMATOLOGY CONFIGURATIONS

CAT. NO.	HEAD	EYEPIECES	OBJECTIVES	OPTICAL SYSTEM	CONTRAST METHOD	CONDENSER	ILLUM	OBJECTIVE TURRET
LMC4HC1	TRINOCULAR	PLAN 10X/25mm	10x, 40x, 50x oil, 100x oil PLAN ACHROMAT	INFINITY, 25mm FOV	BRIGHTFIELD	1.2 N.A. CONDENSER WITH SWING-OUT LENS	5W LED	5 POS
LMC4HC2	TILTING TRINOCULAR	PLAN 10X/25mm	10x, 40x, 50x oil, 100x oil PLAN ACHROMAT	INFINITY, 25mm FOV	BRIGHTFIELD	1.2 N.A. CONDENSER WITH SWING-OUT LENS	5W LED	6 POS
LMC4HC3	TRINOCULAR	PLAN 10X/25mm	10x, 40x, 50x oil, 100x oil PLAN ACHROMAT	INFINITY, 25mm FDV	BRIGHTFIELD WITH GOUT KIT	1.2 N.A. CONDENSER WITH SWING-OUT LENS	5W LED	5 POS
LMC4HC4	TILTING TRINOCULAR	PLAN 10X/25mm	10x, 40x, 50x oil, 100x oil PLAN ACHROMAT	INFINITY, 22mm FOV	BRIGHTFIELD WITH GOUT KIT	1.2 N.A. CONDENSER WITH SWING-OUT LENS	5W LED	6 POS

## MICROBIOLOGY CONFIGURATIONS

CAT. NO.	HEAD	EYEPIECES	OBJECTIVES	OPTICAL SYSTEM	CONTRAST METHOD	CONDENSER	ILLUM	OBJECTIVE TURRET
LMC4MC1	TRINOCULAR	PLAN 10X/25mm	10x, 40x, 100x oil PLAN ACHROMAT	INFINITY, 22mm FOV	BRIGHTFIELD	1.2 N.A. CONDENSER WITH SWING-OUT LENS	5W LED	5 POS
LMC4MC2	TILTING TRINOCULAR	PLAN 10X/25mm	10x, 40x, 100x oil PLAN ACHROMAT	INFINITY, 22mm FOV	BRIGHTFIELD	1.2 N.A. CONDENSER WITH SWING-OUT LENS	5W LED	5 POS



## LMC-5000 Series FISH

#### FLUORESCENCE IN-SITU HYBRIDIZATION

#### MERCURY FLUORESCENCE

- Full spectrum illumination
- 100-watt mercury bulb
- Digital power supply
- Centerable lamp housing
- 6-position filter turret
- Brightfield and fluorescence observation
- Fluorescence light block



UBJEC	IIVES						
Series	Magnification		W.D. (mm)	F.N. (mm)	Cover Glass Thickness		Spring
	4x	0.13	18.5	25	0.17	/	/
Plan	10x	0.30	10.6	25	0.17	/	/
Fluor	20x	0.50	2.33	25	0.17	/	/
Series	40x	0.75	0.6	25	0.17	/	/
	100x	1.28	0.21	25	0.17	oil	/

#### OBJECTIVES



#### HARD-COATED FILTERS

The LMC-5000 fluorescence models utilize hard-coating technology to provide superior performance and durability. Hard-coated filters feature over 90% transmission efficiency and do not break down over time under any wavelength of light. This greater efficiency produces superior signal-to-noise ratio.

#### **KEY FEATURES**

- Over 90% transmission
- Coatings do not break down over time
- Superior signal-to-noise ratio



## FISH FLUORESCENCE CONFIGURATIONS

CAT. NO.	HEAD	CAMERA	EYEPIECES	OBJECTIVES	OPTICAL SYSTEM	CONTRAST METHOD	FILTER SET	CONDENSER	ILLUM	OBJEC- TIVE TURRET
LMC5CC1	TILTING TRINOCULAR	NA	PLAN 10X/25mm	4x, 10x, 20x, 40x PLAN FL, 60x PL ACH	INFINITY, 25mm FOV	BRIGHTFIELD, 100 W MERCURY FLUORESCENCE	<ol> <li>(1) 49000 Chroma ET BP DAPI Filter Set</li> <li>(2) 49302 Chroma ET Aqua BP Filter Set</li> <li>(3) 49303 Chroma ET Green BP Filter Set</li> <li>(4) 49305 Chroma ET Orange BP Filter Set</li> <li>(5) 49304 Chroma ET Gold BP Filter Set</li> <li>(6) 49306 Chroma ET Red BP Filter Set</li> </ol>	0.9 N.A. CONDENSER WITH SWING- OUT LENS	5W LED	6 POS WITH SLIDER
LMC5CC2	TILTING TRINOCULAR	1.4MP Mono with Imaging Software	PLAN 10X/25mm	4x, 10x, 20x, 40x PLAN FL, 60x PL ACH	INFINITY, 25mm FOV	BRIGHTFIELD, 100W MERCURY FLUORESCENCE	<ol> <li>(1) 49000 Chroma ET BP DAPI Filter Set</li> <li>(2) 49302 Chroma ET Aqua BP Filter Set</li> <li>(3) 49303 Chroma ET Green BP Filter Set</li> <li>(4) 49305 Chroma ET Orange BP Filter Set</li> <li>(5) 49304 Chroma ET Gold BP Filter Set</li> <li>(6) 49306 Chroma ET Red BP Filter Set</li> </ol>	0.9 N.A. CONDENSER WITH SWING- OUT LENS	5W LED	6 POS WITH SLIDER

# MULTI-OBSERVATION





#### OPTICAL SYSTEM

- Infinity-corrected optical system
- Plan Achromat objectives standard, Plan Fluor (optional)
- Wide range of magnifications: 2X, 4x, 10x, 20x, 40x, 60x, 50x oil and 100x oil
- Anti-reflective coatings on optics
- Sharp images with bright natural color
- Parcentric and parfocal objectives

DUAL VIEW FACE-TO-FACE

#### KEY FEATURE

- Large, sturdy base designed for the lab environment
- Rack and pinion focusing mechanism for smooth focus control
- Rackless, X/Y mechanical stage with adjustable tension
- Reversed quintuple nosepiece
- High-contrast, broad-beam optical design
- Full Koehler illumination with field and iris diaphragm
- Modular design allows for flexibility in system configuration 100% customizable for every application
- LED pointer
- 12V/100W illumination
- Supports up to five heads

CAT. NO.	HEAD	EYEPIECES	POINTER	OBJECTIVES	OPTICAL SYSTEM	CONTRAST METHOD	CONDENSER	ILLUM	OBJECTIVE TURRET
LMC4PC9	TILTING TRINOCULAR AND BINOCULAR	PLAN 10X/22mm	LED arrow pointer, 3 color (RGB)	2x, 4x, 10x, 20x, 40x, 60x PLAN ACHROMAT	INFINITY, 22mm FDV	BRIGHTFIELD	0.9 N.A. CONDENSER WITH SWING-OUT LENS	5W LED	6 POS
LMC4PC10	TILTING TRINOCULAR AND BINOCULAR	PLAN 10X/22mm	LED arrow pointer, 3 color (RGB)	1.25x APO, 4x, 10x, 20x, 40x PLAN FLUOR, 60x PLAN ACH	INFINITY, 22mm FDV	BRIGHTFIELD	0.9 N.A. CONDENSER WITH SWING-DUT LENS	5W LED	6 POS
LMC4PC15	TILTING TRINOCULAR AND BINOCULAR	PLAN 10X/22mm	LED arrow pointer, 3 color (RGB)	2x, 4x, 10x, 20x, 40x, 60x PLAN ACHROMAT	INFINITY, 22mm FDV	BRIGHTFIELD WITH GOUT KIT	0.9 N.A. CONDENSER WITH SWING-OUT LENS	5W LED	6 POS
LMC4-PC16	TILTING TRINOCULAR AND BINOCULAR	PLAN 10X/22mm	LED arrow pointer, 3 color (RGB)	1.25x APO, 4x, 10x, 20x, 40x PLAN FLUOR, 60x PLAN ACH	INFINITY, 22mm FDV	BRIGHTFIELD WITH GOUT KIT	0.9 N.A. CONDENSER WITH SWING-OUT LENS	5W LED	6 POS

#### MULTI-OBSERVATION (3 AND 5 HEADS)

CAT. NO.	HEAD	EYEPIECES	POINTER	OBJECTIVES	OPTICAL SYSTEM	CONTRAST METHOD	CONDENSER	ILLUM	OBJECTIVE TURRET
LMC4PC5	3-HEAD CONFIGURATION TRINOCULAR (1) AND BINOCULAR (2)	PLAN 10X/22mm	LED arrow pointer, 3 color (RGB)	2x, 4x, 10x, 20x, 40x PLAN ACHROMAT	INFINITY, 22mm FOV	BRIGHTFIELD	0.9 N.A. CONDENSER WITH SWING-OUT LENS	100W HALOGEN	5 POS
LMC4PC6	3-HEAD CONFIGURATION TRINOCULAR (1) AND BINOCULAR (2)	PLAN 10X/22mm	LED arrow pointer, 3 color (RGB)	1.25x APO, 4x, 10x, 20x, 40x PLAN FLUOR,	INFINITY, 22mm FOV	BRIGHTFIELD	0.9 N.A. CONDENSER WITH SWING-DUT LENS	100W HALOGEN	5 POS
LMC4PC7	5-HEAD CONFIGURATION TRINOCULAR (1) AND BINOCULAR (4)	PLAN 10X/22mm	LED arrow pointer, 3 color (RGB)	2x, 4x, 10x, 20x, 40x PLAN ACHROMAT	INFINITY, 22mm FDV	BRIGHTFIELD	0.9 N.A. CONDENSER WITH SWING-DUT LENS	100W HALOGEN	5 POS
LMC4PC8	5-HEAD CONFIGURATION TRINOCULAR (1) AND BINOCULAR (4)	PLAN 10X/22mm	LED arrow pointer, 3 color (RGB)	1.25x APO, 4x, 10x, 20x, 40x PLAN FLUOR,	INFINITY, 22mm FOV	BRIGHTFIELD	0.9 N.A. CONDENSER WITH SWING-OUT LENS	100W HALOGEN	5 POS

## LMC-5000 Series

#### **KEY FEATURES**

- Large T-shaped body for maximum stability
- Integrated LBD and ND filter
- Coaxial focus drive, with focus range of 25mm and  $1\mu\,\text{m}$  precision
- Rackless, wire driven X/Y mechanical stage
- Reversed 6-position nosepiece (7-position optional)
- Modular design allows for flexibility in system configuration - 100% customizable for every need
- LED pointer
- 12V/100W illumination
- Supports up to five heads

#### **OPTICAL SYSTEM**

- Infinity-corrected optical system
- Plan Achromat and Plan Fluor objectives
- Wide range of magnifications: 2x, 4x, 10x, 20x, 40x, 60x, 50X Oil and 100x oil
- Anti-reflective coatings on optics
- · Sharp images with color-corrected optics
- Parcentric and parfocal objectives

#### MULTI-OBSERVATION (3 AND 5 HEADS)

CAT. NO.	HEAD	EYEPIECES	POINTER	OBJECTIVES	OPTICAL SYSTEM	CONTRAST METHOD	CONDENSER	ILLUM	OBJECTIVE TURRET
LMC5MDC3	3-HEAD CONFIGURATION TILTING TRINOCULAR (1) AND BINOCULAR (2)	PLAN 10X/22mm	LED arrow pointer, 3 color (RGB)	1.25x APO, 4x, 10x, 20x, 40x PLAN FLUOR, 60x PLAN ACH	INFINITY, 25mm FOV	BRIGHTFIELD	0.9 N.A. CONDENSER WITH SWING-OUT LENS	100W HALOGEN	6 POS
LMC5MDC4	5-HEAD CONFIGURATION TILTING TRINOCULAR (1) AND BINOCULAR (4)	PLAN 10X/22mm	LED arrow pointer, 3 color (RGB)	1.25x APO, 4x, 10x, 20x, 40x PLAN FLUOR, 60x PLAN ACH	INFINITY, 25mm FOV	BRIGHTFIELD	0.9 N.A. CONDENSER WITH SWING-OUT LENS	100W HALOGEN	6 POS

## A Microscope for Everyone



© 2017 Thermo Fisher Scientific Inc. All rights reserved. Trademarks used are owned as indicated at www.fishersci.com/trademarks.

In the United States: For customer service, call 1-800-640-0640 To fax an order, use 1-800-290-0290 To order online: www.fisherhealthcare.com

BN0103173 © 2016 LAXCO INC. All rights reserved

